## Supplementary Information Synthesis, spectral characterization and anti-diabetic activity evaluation of phosphoramidate derivatives

D Ravikumar<sup>a</sup>, Ch Subramanyam<sup>a</sup>, Ch Venkataramaiah<sup>b</sup>, W Rajendra<sup>b</sup> & K Prasada Rao<sup>\*a</sup> <sup>a</sup> Department of Chemistry, Bapatla Engineering College, Bapatla 522 101, India <sup>b</sup> Division of Molecular Biology, Department of Zoology, Sri Venkateswara University, Tirupati 517 502, India

Received 22 December 2019; accepted (revised) 6 December 2021 E-mail: prasad17467@gmail.com

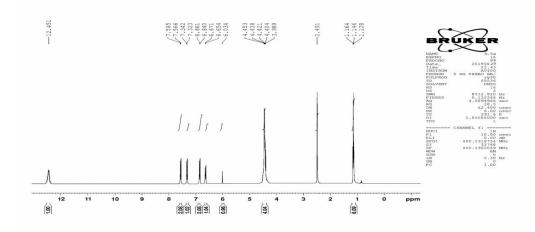


Figure S1 — <sup>1</sup>H Spectrum of compound **5a** 

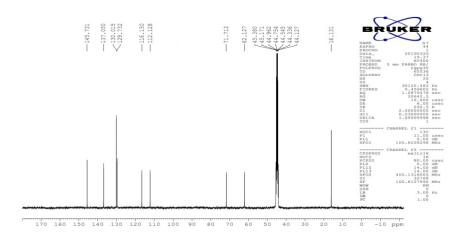


Figure S2 —  ${}^{13}$ C Spectrum of compound **5a** 

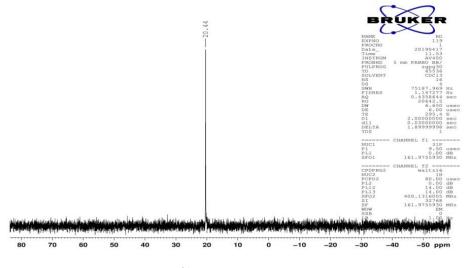


Figure S3 —  ${}^{31}$ P Spectrum of compound 5a

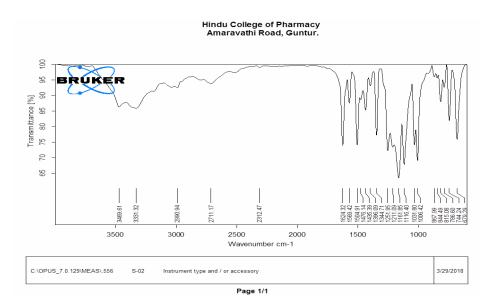


Figure S4 — IR Spectrum of compound **5a** 

## LCMS-2010A DATA REPORT SHIMADZU

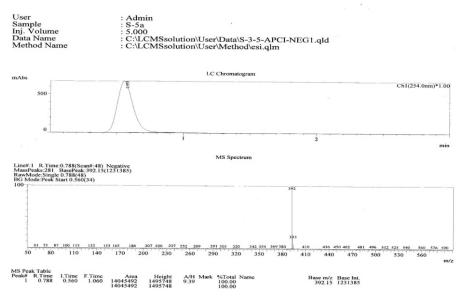


Figure S5 — Mass Spectrum of compound 5a

## FLASH EA 1112 SERIES CHN REPORT THERMO FINNIGAN

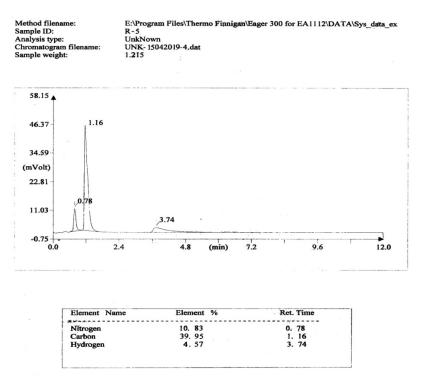


Figure S6 — CHN analysis of compound **5a**