

Indian Journal of Geo Marine Sciences Vol. 51 (02), February 2022, pp. 185-193



Systematics of nemipterid fishes (Perciformes: Nemipteridae) of Odisha coast, north-western Bay of Bengal with first records of four species

S K Roul^{*,a}, S K Pradhan^b, S Ghosh^c & P Rohit^d

^aDigha Regional Station of ICAR-Central Marine Fisheries Research Institute, Ramnagar - 721 441, West Bengal, India

^bICAR-Central Institute of Fisheries Education, Mumbai – 400 061, Maharashtra, India

^cVisakhapatnam Regional Centre of ICAR-Central Marine Fisheries Research Institute, Visakhapatnam - 530 003, Andhra Pradesh, India

^dMangalore Research Centre of ICAR-Central Marine Fisheries Research Institute, Mangaluru – 575 001, Karnataka, India

*[E-mail: subalroul@gmail.com]

Received 23 July 2020; revised 15 February 2022

The north-eastern coast of India is rich in marine floral and faunal biodiversity, yet relatively less studied. This study aims to review and update the species diversity of nemipterids along the north-eastern coast of India, particularly Odisha, and provide a simple key for easy identification. An ichthyofaunal survey piloted during 2017 – 2020 along the Odisha coast confirmed the occurrence of seven valid species of nemipterids namely, *Nemipterus bipunctatus* (Valenciennes, 1830), *N. japonicus* (Bloch, 1791), *N. nematophorus* (Bleeker, 1854), *N. peronii* (Valenciennes, 1830), *N. randalli* Russell, 1986, *Parascolopsis aspinosa* (Rao & Rao, 1981), and *Scolopsis vosmeri* (Bloch, 1792), adding four species to the previously annotated checklist of 2007. The present paper reports the first record of four species namely, *N. nematophorus*, *N. peronii*, *N. randalli*, and *P. aspinosa* from the Odisha coast in the Bay of Bengal. Based on the findings of the present study and available literature, a key to the reported and identified species of the family Nemipteridae from the Odisha coast was developed with a detailed description of taxonomic characters for easy identification.

[Keywords: Ichthyofaunal diversity, Nemipteridae, Odisha, Taxonomy]

Introduction

The nemipterids or threadfin breams are one of the most commercially important groups of tropical and subtropical marine fishes in the Indo-West Pacific region but are considered one of the most taxonomically difficult families to handle¹. These small to medium-sized bottom-dwelling fishes constitute an important component of both traditional and commercial fisheries, mainly caught by bottom trawls and handlines¹. More than 60 species of nemipterids under five genera have been identified and described worldwide² and 25 species including one recently described species Nemipterus andamanensis Bineesh, Russell & Chandra, 2018 recorded from Indian waters³⁻⁵. Catch data statistics of India⁶ shows nemipterids as an important and targeted finfish resource. The landings of threadfin breams along the Indian coast have significantly increased from about 0.2 lakh tonnes in the early eighties⁷ to about 1.23 lakh tonnes in 2020^(ref. 8), mainly due to the expansion of fishing ground and increasing fishing efforts. Exploratory surveys and experimental fishing along the Indian Exclusive Economic Zone (EEZ)

revealed the abundance of these species beyond 50 m water depth⁷. These are excellent food fish with higher market demand and are sold mainly in fresh and dry salted conditions. Bulk catches of nemipterids are also used as raw material for surimi and fish meal plants mostly on the southern coast of India⁹. The fishery of nemipterids is influenced by upwelling and the fishes tend to move to inshore shallow waters during the monsoon season, especially along the west coast of India. They are one of the high-level carnivorous (trophic level: 3.53), mostly feeding on small shrimps, stomatopods, crabs and small fishes⁷⁻¹⁰. These fishes also play a key role in the trophic level as a prey component of several demersal fishes such as groupers, flatheads, croakers, nemipterids, flounders, and sharks¹¹. Nemipterids are frequently caught in multispecies catches in the trawl fisheries. Due to the problem in the correct identification of similar and sympatric species of the genus, species-wise landing statistics are not available for most of the species¹. This may be true for the present study area where only a few species have been reported by the earlier researchers. To address this knowledge gap, the present study aimed to review and update the species diversity of nemipterids along the north-eastern coast of India and provide a simple key for easy identification.

Despite commercial value, nemipterids are one of the less-studied groups throughout the north-eastern region of the Indian coast. In 2017, Yennawar et al.¹² reported seven nemipterid species from the Digha coast, West Bengal including the four previous records by Mohapatra et al.¹³ namely, N. bipunctatus (Valenciennes, 1830), N. japonicus (Bloch, 1791), N. nematophorus (Bleeker, 1854), N. peronii (Valenciennes, 1830), N. randalli Russell, 1986, Parascolopsis aspinosa (Rao & Rao, 1981), and Scolopsis vosmeri (Bloch, 1792). Similarly, four species of nemipterids namely, N. bipunctatus (Valenciennes, 1830), N. furcosus (Valenciennes, 1830), N. japonicus (Bloch, 1791) and S. vosmeri (Bloch, 1792) were reported along the Odisha coast by Barman et al.¹⁴. In the present study, seven species nemipterids were collected of during the ichthyofaunal survey along the Odisha coast, out of which four species were confirmed as the first records based on morpho-meristic characteristics.

Materials and Methods

Seven species of nemipterids were collected from Paradeep Fishing Harbour (20°17.345' N, 086°42.422' E), and Pentakota fish landing centre (19°48'0.8892" N, 85°50'48.138" E), Odisha, India for a period of four years during 2017 - 2020 (Figs. 1 & 2). The fishes were captured using bottom set gillnets (58 mm), bottom trawls (cod-end mesh size 40 mm), and long lines (hook no X-XI). Specimens were shipped to the biology laboratory of the Puri Field Centre of ICAR-Central Marine Fisheries Research Institute (CMFRI) and photographed fresh. Species identification was carried out based on the standard taxonomic keys^{1,15}. Morpho-meristic characters were documented method¹⁶. following standard All the the morphometric characters with 0.1 mm accuracy and total body weight with 0.1 g accuracy were measured using a digital Vernier calliper and weighing balance, respectively. Morphometric measurements were expressed in terms of % standard length (% SL). Colour patterns were obtained from freshly collected fishes. One specimen of each species was fixed in 10 % formalin and stored at the Puri Field Centre of ICAR-CMFRI, Odisha, India for future reference.

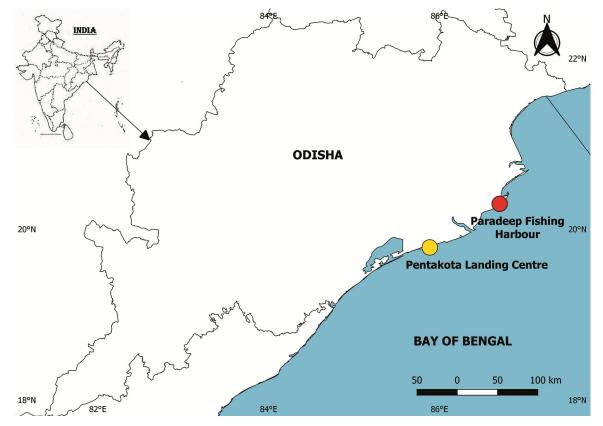


Fig. 1 — Map showing the sampling locations along the Odisha coast

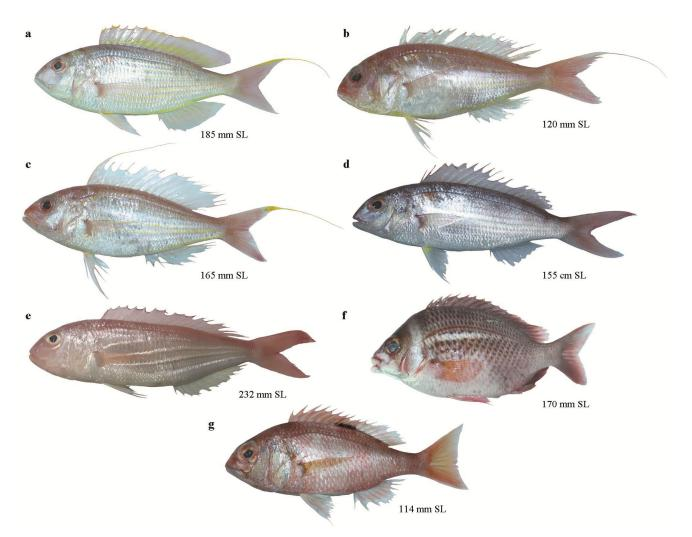


Fig. 2 — Lateral views of (a) *Nemipterus japonicus* (Bloch, 1791), 185 mm SL, fresh, Pentakota, Puri, Odisha, India; (b) *N. randalli* Russell, 1986, 120 mm SL, fresh, Pentakota, Puri, Odisha, India; (c) *N. nematophorus* (Bleeker, 1854), 165 mm SL, fresh, Paradeep, Jagatsinghpur, Odisha, India; (d) *N. peronii* (Valentines, 1830), 155 mm SL, Paradeep, Jagatsinghpur, Odisha, India; (e) *N. bipunctatus* (Valenciennes, 1830), 232 mm SL, fresh, Pentakota, Puri, Odisha, India; (f) *Scolopsis vosmeri* (Bloch, 1792), 170 mm SL, fresh, Paradeep, Jagatsinghpur, Odisha, India; and (g) *Parascolopsis aspinosa* (Rao and Rao, 1981), 114 mm SL, fresh, Paradeep, Jagatsinghpur, Odisha, India

Comparative materials examined

N. bipunctatus (Valenciennes, 1830): 6 ex., 114–188 mm SL, Pentakota, Puri and Paradeep fishing harbour, Jagatsinghpur, Odisha, India, 27 December 2017, 30 November 2018, and 30 January 2019; *N. japonicus* (Bloch, 1791): 4 ex., 129–233 mm SL, Pentakota, Puri, Odisha, India, 23 January 2019; *S. vosmeri* (Bloch, 1792): 1 ex., 170 mm SL, Paradeep Fishing Harbour, Jagatsinghpur, Odisha, India, 23 January 2019.

Results

Nemipterus nematophorus (Bleeker, 1854)

Double whip threadfin bream (Figs. 2c, 3c, 4c, Table 1)

Material examined: 9 ex., 129 – 166 mm SL, Paradeep fishing harbour, Jagatsinghpur and Pentakota, Puri, Odisha, India, 30 November 2018, 10 December 2018 and 30 January 2019.

Diagnosis: Dorsal fin rays X + 9; anal fin rays III + 7; pectoral fin rays 17 - 18; ventral fin rays I + 5; total gill rakers 12 - 14.

Body moderately deep, depth 30.2 - 33.9 % in SL; eye diameter 9.4 - 11.8 % in SL; head length 9.0 - 10.5 % of SL; head depth 27.5 - 32.7 % in SL; interorbital width 5.6 - 6.4 % in SL; dorsal fin with first and second spines close together and almost fused to produce into a long filament (first dorsal spine length 47.5 - 59.2 % in SL); both pectoral and pelvic fins

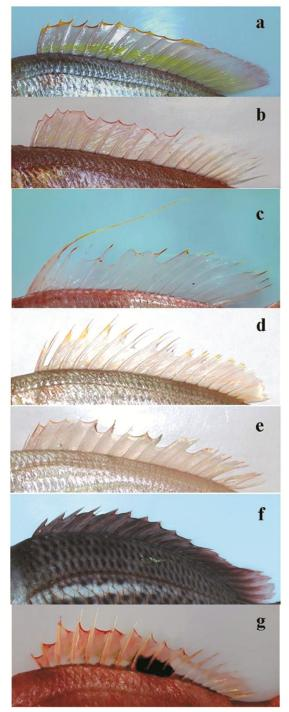


Fig. 3 — Dorsal fin structure: (a) *Nemipterus japonicus* (Bloch, 1791); (b) *N. randalli* Russell, 1986; (c) *N. nematophorus* (Bleeker, 1854); (d) *N. peronii* (Valentines, 1830); (e) *N. bipunctatus* (Valenciennes, 1830); (f) *Scolopsis vosmeri* (Bloch, 1792); and (g) *Parascolopsis aspinosa* (Rao and Rao, 1981)

reach to the level of anus, pectoral fin 29.0 - 33.1 % in SL and ventral fin 29.7 - 36.7 % in SL; the upper lobe of caudal fin extended into a very long filament, upper lobe length 49.0 - 79.9 % in SL.

Colour: Head and upper part of body pinkish, silverywhite on ventral surface; a broad golden-yellow stripe below the lateral line with a golden patch nearly below the origin of lateral line; three narrow horizontal yellow stripes along the lower half of the body; yellow stripe on either side of ventral midline; dorsal fin translucent pinkish, dorsal filament and margin of fin yellow; pectoral fin pale pink and ventral fin pink; auxiliary scale yellow; anal fin translucent with a faint yellow stripe along the fin extending from near base of the first spine to middle of the last ray; caudal fin pink, upper tip and filament yellow.

Distribution: Along the Indian coasts, the species was reported from West Bengal¹³, Odisha (present report), Andhra Pradesh¹⁷, Tamil Nadu¹⁸, Andaman & Nicobar Islands¹⁹, and Kerala²⁰.

Nemipterus peronii (Valentines, 1830)

Notchedfin threadfin bream (Figs. 2d, 3d, 4d, Table 1) *Material examined:* 5 ex., 167 – 185 mm SL, Pentakota, Puri and Paradeep fishing harbour, Jagatsinghpur, Odisha, India, 13 November 2017, 3 & 10 January 2018, and 30 November 2018.

Diagnosis: Dorsal fin rays X + 9; anal fin rays III + 7; pectoral fin rays 15 - 17; ventral fin rays I + 5; total gill rakers 9 - 11.

Body slender, body depth 29.9 - 32.2 % in SL; eye diameter 8.6 - 9.2 % in SL; head length 37.9 - 39.1 % of SL; head depth 34.6 - 36.0 % in SL; inter-orbital width 5.4 - 6.9 % in SL; dorsal fin spines elongated with an inter-spinous membrane deeply notched; pectoral fin short not reaching to the origin of the anal fin, pectoral fin 22.2 - 23.4 % in SL; ventral fin just reaching to the anus, ventral fin 20.3 - 26.1 % in SL; caudal fin deeply forked without any filamentous extension, upper lobe slightly longer than the lower lobe (upper lobe 33.5 - 39.5 % in SL).

Colour: Head and upper part of body pinkish with 7 or 8 distinct darker pink saddles reaching to or just below the lateral line; lower part of body silvery shined with faint golden lines along the horizontal scale row; a diffuse pale reddish spot below and just behind the origin of lateral line; several irregular golden-yellow stripes over the snout and inter-orbital region, upper lip yellow; dorsal fin whitish-pink, with a pale yellow line or series of spots just above the base of fin; the tip of spinous part of dorsal reddish-yellow; anal fin pale whitish-pink with a pale yellowish line over its middle part; pectoral fin translucent, ventral fin whitish, axillary scale yellow; caudal fin pinkish in colour.




Fig. 4 — Caudal fin shape: (a) *Nemipterus japonicus* (Bloch, 1791); (b) *N. randalli* Russell, 1986; (c) *N. nematophorus* (Bleeker, 1854); (d) *N. peronii* (Valentines, 1830); (e) *N. bipunctatus* (Valenciennes, 1830); (f) *Scolopsis vosmeri* (Bloch, 1792); and (g) *Parascolopsis aspinosa* (Rao and Rao, 1981)

Distribution: Along the Indian coast, the species was reported from West Bengal¹³, Odisha (present report), Andhra Pradesh¹⁷, Tamil Nadu¹⁸, Andaman and Nicobar Islands¹⁹, Kerala²⁰, Karnataka²¹, and Maharashtra²².

Nemipterus randalli Russell, 1986

Randall's threadfin bream (Figs. 2b, 3b, 4b, Table 1)

Material examined: 8 ex., 108 – 134 mm SL, Pentakota, Puri and Paradeep Fishing Harbour, Jagatsinghpur, Odisha, India, 13 November 2017, and 30 November 2018.

Diagnosis: Dorsal fin rays X + 9; anal fin rays III + 7; pectoral fin rays 15 - 17; ventral fin rays I + 5; total gill rakers 13 - 15.

Body moderately deep, depth 30.5 - 34.7 % in SL; snout length and eye diameter almost equal, eye diameter 9.4 - 11.8 % in SL; head length 33.4 - 41.3 % of SL; head depth 30.8 - 34.0 % in SL; inter-orbital width 5.3 - 5.8 % in SL; preopercle naked, chick with 3 rows of scales; 3 to 4 pair of small recurved canines anteriorly in upper jaw; pectoral and ventral fin very long, reaching beyond or to the level of origin of anal fin base; pectoral fin 31.4 - 36.5 % in head length and ventral fin 22.0 - 25.7 % in head length; caudal fin forked, upper lobe of caudal fin with long filament (upper caudal filament 31.6 - 68.9 % in SL).

Colour: Body silvery-pink with 3 - 4 faint yellow strips on each side below the 91 lateral line, ventral surface silvery; broad yellow stripe on either side of ventral midline; a pinkish blotch immediately below origin of lateral line; dorsal fin pale bluish with red outer margin, lower three-fourths of the fin with yellow markings; anal fin pale bluish with yellow medial stripe; pectoral fin transparent; ventral fin whitish, pale yellowish at base area; caudal fin yellow-orange, edge with pink and with yellowish upper margin; caudal filament light reddish in colour.

Distribution: Along the Indian coast, the species was reported from West Bengal¹³, Odisha (present report), Andhra Pradesh¹⁷, Tamil Nadu¹⁸, Andaman and Nicobar Islands¹⁹, Kerala²⁰, Karnataka²¹, and Maharashtra²², and Gujarat²³.

Parascolopsis aspinosa (Rao and Rao, 1981)

Smooth dwarf monocle bream (Figs. 2g, 3g, 4g, Table 1)

Species	N. randalli	N. nematophorus	N. peronii	P. aspinosa
-	(n = 8)	(n = 9)	(n = 5)	(n = 3)
Standard lengths (mm)	108-134	129-166	167-185	104-111
8 ()		Counts		
Dorsal-fin rays	X + 9	X + 9	X + 9	X + 9
Anal-fin rays	III + 7	III + 7	III + 7	III + 7
Pectoral-fin rays	15-17	17-18	15-17	16-17
Pelvic-fin rays	I + 5	I + 5	I + 5	I + 5
Gill rakers (upper limb)	4-6	5-6	3-5	4-5
Gill rakers (lower limb)	8-9	7-8	6	5-6
Gill rakers (total)	13-15	12-14	9-11	9-11
Proportional measurements				
Head length	33.4-41.3	30.1-35.0	28.4-30.0	37.9-39.1
Head depth	30.8-34.0	27.5-32.7	27.5-30.4	34.6-36.0
Snout length	9.4-11.0	8.5-9.9	8.8-9.8	8.6-9.7
Post orbital length	15.8-21.3	12.4-16.0	9.5-11.3	16.0-17.9
Eye diameter	9.4-11.8	9.0-10.5	8.6-9.2	12.3-12.9
Upper jaw length	11.6-14.4	11.5-13.6	9.7-10.6	12.7-13.4
Inter-orbital length	5.3-5.8	5.6-6.4	5.4-6.9	8.2-8.5
Pre-dorsal length	32.7-38.9	29.3-32.9	30.8-33.1	32.4-34.0
Pre-pectoral length	34.4-40.1	30.9-33.3	28.9-31.3	37.8-38.5
Pre-pelvic length	32.1-38.6	32.2-38.4	31.1-35.2	38.9-40.5
Pre-anal length	60.2-70.7	60.7-69.8	66.3-68.1	65.4-66.6
Pectoral-fin length	31.4-36.5	29.0-33.1	22.2-23.4	29.5-31.8
Pelvic-fin length	22.0-25.7	29.7-36.7	20.3-26.1	24.7-27.3
Caudal peduncle length	14.9-19.5	16.3-19.6	13.8-16.3	15.0-17.8
Caudal peduncle depth	8.1-9.8	9.8-10.8	9.6-10.6	10.4-10.7
Caudal upper lobe length	31.6-68.9	49.0-79.9	33.5-39.5	26.4-30.3
Depth at dorsal origin	30.5-34.7	30.2-33.9	29.9-32.2	36.1-36.4
Depth at anal origin	21.7-29.0	27.8-30.6	26.3-28.7	30.3-30.7
1 st dorsal spine length	7.8-11.2	47.5-59.2	7.1-9.1	7.1-8.0
5 th dorsal spine length	11.1-15.2	13.9-17.9	17.5-20.5	14.7-16.4
Last dorsal ray length	12.4-17.4	18.1-21.5	9.1-10.1	10.8-12.2
3 rd anal spine length	9.6-11.5	9.7-11.7	7.7-9.7	11.8-12.2
Last anal ray length	13.6-15.6	15.0-21.6	9.4-10.2	12.0-12.6

Table 1 — Meristic counts and proportional measurement of Morphometric characters of the four nemipterid fish species collected from Odisha coastal waters in the north-eastern region of India

Material examined: 3 ex., 104 – 111 mm SL, Paradeep Fishing Harbour, Jagatsinghpur, Odisha, India, 30 November 2017.

Diagnosis: Dorsal fin rays X + 9; anal fin rays III + 7; pectoral fin rays 16 - 17; ventral 146 fin rays I + 5; total gill rakers 9 - 11.

Body depth 36.1 - 36.4 % in SL; eyes large and its diameter 12.3 - 12.9 % in SL; head length 28.4 - 30.0 % of SL; head depth 27.5 - 30.4 % in SL; head scales reaching forward to between the level of the anterior border of the eyes and nostril; interorbital width 8.2 - 8.5 % in SL; snout length less than eye diameter; posterior margin of preopercle more or less vertical; the lower limb of preopercle without scales; posterior margin of suborbital smooth or with few tiny spines; pectoral and ventral fin long and reaching to the level or beyond the anus; pectoral fin 29.5 - 31.8 % in SL; ventral fin 24.7 - 27.3 % in SL.

Colour: Body reddish colour with four pale reddish saddles on the back and two on caudal peduncle; dorsal fin reddish-yellow with a reddish edge; a black blotch at the base of dorsal fin between the eighth spine and first ray; pectoral, ventral and anal fin yellow; caudal fin yellow and reddish towards base.

Distribution: Along the Indian coast, the species was reported from West Bengal¹³, Odisha (present report), Andhra Pradesh¹⁷, Tamil Nadu¹⁸, Andaman and Nicobar Islands¹⁹, Kerala²⁰, Karnataka²¹, and Maharashtra²², and Gujarat²³.

Discussion

Among all the species of the genus, Nemipterus reported along the Odisha coast, N. peronii can be easily distinguished from others by the presence of elongated dorsal spines with inter-spinous membranes deeply notched/incised. N. randalli has been previously misidentified as N. mesoprion but both the species can be distinguished morphologically based on the presence of light reddish upper caudal filament in N. randalli, which is absent in N. mesoprion. Similarly, the juvenile of N. randalli is also often misidentified as N. japonicus, however, both the species can be distinguished externally, based on the upper caudal filament and colour pattern of dorsal fin (caudal filament yellow, outer margin of dorsal fin vellow and edge red with a pale lemon stripe near base of fin broadening posteriorly in N. japonicus versus outer margin edge red and lower three-fourths of the dorsal fin with yellow markings in N. randalli). N. nematophorus too has been misidentified as N. japonicus on several occasions because of its yellowish caudal filament and sometimes the dorsal fin filament is torn out or unnoticeable in the field as it adheres to the surface of the body resulting in a similar appearance as N. japonicus. However, the intact specimens of the above two species can be distinguished externally in the first two dorsal spines fused and produced to form a long filament in N. nematophorus, compared to absent in N. japonicus. N. bipunctatus and N. furcosus have been sometimes confused with each other due to similar body profiles and lack of upper caudal lobe filament, but these species can also be distinguished based on the presence or absence of bands on the body and shape of upper caudal fin tip (upper lobe of caudal fin tip rounded and body with five greenish-yellow upwardly curved bands on sides in N. bipunctatus, as compared to the pointed upper lobe of caudal fin tip and body lacking bands in N. furcosus). N. furcosus was reported to occur in West Pacific from southern Japan to northeastern Australia, and the Indian Ocean including the Maldives, Gulf of Mannar, Sri Lanka, Andaman Sea, Strait of Malacca and northwestern Australia^{1,2}. However, the record from Odisha, northeastern coast of India by Barman et al.14 is questionable since the authors did not record any specimens of N. furcosus during the ichthyofaunal survey along with the six coastal districts of Odisha coast during the period 2017 - 2020.

Scolopsis igcarensis Mishra, Biswas, Russell, Satpathy & Selvanayagam, 2013 was described as a new species from coastal waters of southern India and Sri Lanka. The species have been distinguished from the most similar congener, *S. vosmeri*, in having a typical white vertical cheek band which is completely absent in *S. igcarensis*²⁴. However, a recent taxonomic study by Russell *et al.*⁵ revealed that *S. igcarensis* represents the juvenile and sub-adult forms of *S. vosmeri* based on the fresh specimens from the Bangladesh coast, northern Bay of Bengal. Their study redescribes *S. vosmeri* based on both morphological and molecular data and recognises *S. igcarensis* as a junior synonym of *S. vosmeri*.

Parascolopsis aspinosa closely resembles *P. boesemani* available along the Indian coast. These two species are easily distinguishable based on suborbital and spot on the dorsal fin (posterior margin of suborbital smooth or with few tiny spines and a black spot between the eighth spine and first dorsal ray in *P. aspinosa* versus a finely denticulate posterior margin of suborbital and a blood-red blotch between seventh and tenth spine in *P. boesemani*).

The present record of four species of nemipterids namely, N. randalli, N. nematophorus, N. peronii and P. aspinosa from the Odisha coast (Fig. 2) were an expected observation as these species were already recorded along neighbouring coasts i.e., West Bengal and Andhra Pradesh. An earlier study by Barman et al.¹³ reported only four species (N. bipunctatus, N. furcosus, N. japonicus and S. vosmeri) from this region, which could be attributed to the lack of thorough efforts and sampling under-reporting or misidentification with other congeners in the area. The demand for nemipterids is an all-time high in India in recent times due to their good meat texture for the surimi processing industry. Along with the industrial demand, these species are also favoured by the local consumers due to their affordable cost and delicacy. This study provides a simple key for all the species available along the north-eastern coast of India which will help samplers, researchers, scientists and fishery managers for proper identification of these species in the field and species-specific catch data recording.

Key to the eight species of nemipterids occurring on the northeastern coast of India adapted from Russell (1990)¹, Russell & Tweddle (2013)¹⁵, Russell & Ho (2017)²⁵ and the observation made in the present study

1a. Suborbital naked, with a large backwardly pointing spine and a series of smaller spines or

- Small antrorse spine or bony ridge present below eye; maxilla smooth along its external edge; scales on top of head extending forward to between level of the snout and anterior nostril; pectoral fin not reaching to level of anus; anterior part of anal fin not black; body depth 2 to 2.6 times in standard length (Fig. 2f)S. vosmeri

- 2a. The membrane between dorsal spines deeply incised (Figs. 2d, 3d) N. peronii

- 5a. Pelvic fins very long, extending to or beyond the level of origin of anal fin; dorsal fin pale bluish, outer margin edged with red, lower three-fourths of the fin with yellow markings (Fig. 3b); anal fin pale bluish with yellow medial strip; caudal filament light reddish (Fig. 4b) N. randalli
- **6a.** Scales below the lateral line in ascending rows anteriorly and body with five greenish-yellow upwardly curved bands on sides (Fig. 2e); head with 1 2 indistinct mauve-blue bands on snout; dorsal fin without stripes (Fig. 3e) and anal fin with 2 to 5 yellowish undulating stripes; upper lobe of caudal fin tip rounded or slightly rounded (Fig. 4e) *N. bipunctatus*
- **6b.** Scales below the lateral line in more or less horizontal rows and body without any bands; pectoral fin short, just reaching to or usually short of the level of anus; a line drawn upwards from the posterior edge of the suborbital reaching the dorsal profile at about origin of dorsal fin; body with darker saddles on back reaching up to the lateral line; caudal fin with lower margin white-edged; dorsal and anal fins without stripes; upper lobe of caudal fin tip pointed *N. furcosus*

Conclusion

The newly reported four species of nemipterids might have been overlooked along the coast for many years due to similarity in morphological features in comparison with several congeneric species occurring along the region. Therefore, the present study is an indication of the need for extensive sampling and long-term observation along the coast. Reports on these species not only add to the fish diversity of the state but also helps in collection of species-specific catch and effort data as one of the most common information used in assessing the stock status of fishes.

Acknowledgements

The authors are highly grateful to the Director, ICAR-CMFRI, Cochin for providing all facilities

during the entire study period. We also thank the staff of the Puri Field Centre of ICAR-CMFRI for their help during the period.

Conflict of Interest

The authors declare no conflict of interest.

Ethical Approval

This article does not contain any experimental studies with animals performed by any of the authors.

Author Contributions

SKR conceptualise the work, analysed the data, and wrote the manuscript. SKP collected the specimens of *Nemipterus* spp. and helped in draft preparation. SG & PR corrected the manuscript.

References

- Russell B C, Nemipterid Fishes of the World, (Threadfin breams, Whiptail 292 breams, Monocle breams, Dwarf monocle breams, and Coral breams). Family Nemipteridae. An annotated and illustrated catalogue of Nemipterid species known to date, *In: FAO Fisheries Synopsis. No. 125*, Vol. 12, (FAO, Rome), 1990, pp. 10-149.
- 2 Froese R & Pauly D (eds.), *FishBase*, World Wide Web electronic publication. http://www.fishbase.org version (05/2020).
- 3 Barman R P & Mishra S S, A Pictorial Guide to the Fishes of the Family Nemipteridae of India, (Zoological Survey of India, Kolkata), 2009, pp. 50.
- 4 Bineesh K K, Russell B C & Chandra K, Nemipterus andamanensis, a new nemipterid fish (Perciformes: Nemipteridae) from the Andaman Islands, Zootaxa, 4500 (1) (2018) 82-90. http://dx.doi.org/10.11646/zootaxa.4500.1.4
- 5 Russell B C, Hasan M E & Durand J D, Scolopsis igcarensis Mishra, Biswas, Russell, Satpathy & Selvanayagam, 2013, a junior synonym of S. vosmeri (Bloch, 1792) (Perciformes: Nemipteridae), Zootaxa, 4629 (4) (2019) 589-599. http://dx.doi.org/10.11646/zootaxa.4629.4.7
- 6 Srinath M, Kuriakose S, Ammini P L, Prasad C J, Ramani K, et al., Marine Fish Landings in India 1985–2004, CMFRI Spl Publ, 89 (2006) 1-161.
- 7 Murty V S R, Joshi K K & Nair R J, Threadfin breams, In: Status of Exploited Marine Fishery Resources of India, Edited by M Joseph & A A Jayaprakash, (Central Marine Fisheries Research Institute, Kochi, India), 2003, pp. 120-125.
- 8 CMFRI, Marine Fish Landings in India 2020, Technical Report, CMFRI Booklet Series No.25/2022, ICAR-Central Marine Fisheries Research Institute, Kochi 2022, pp. 6.

- 9 Ponnusamy K, Ambasankar K & Ponniah A G, Production and marketing of fish meal in India-a study, *Indian J Fish*, 59 (1) (2012) 147-149.
- 10 Vivekanandan E, Gomathy S, Thirumilu P, Meiyappan M M & Balakumar S K, Trophic level of fishes occurring along the Indian coast, *J Mar Biol Assoc India*, 51 (1) (2009) 44-51.
- 11 Abdurahiman K P, *Studies on food and feeding of marine demersal finfishes with special reference to trophic interactions*, Doctoral dissertation, Cochin University of Science and Technology, Cochin, 2006.
- 12 Yennawar P, Mohapatra A & Tudu P C, An Account of Ichthyofauna of Digha Coast, West Bengal, *Rec Zool Surv India*, 117 (1) (2017) 4-21.
- 13 Mohapatra A, Tudu P C, Ray D & Yennawar P, First report on the occurrence of four fishes of family: Nemipteridae from Digha on the east coast of India, *Rec Zool Surv India*, 113 (1) (2013) 145-149.
- 14 Barman R P, Mishra S S, Kar S, Mukherjee P & Saren S C, Marine and estuarine fish fauna of Orissa, *Rec Zool Surv India*, 260 (2007) 1-186.
- 15 Russell B C & Tweddle D, A new species of Nemipterus (Pisces: Nemipteridae) from the Western Indian Ocean, Zootaxa, 3630 (1) (2013) 191-197. http://dx.doi.org/10.11646/ zootaxa.3630.1.9
- 16 Hubbs C L & Lagler K L, Fishes of the Great Lakes region, 2nd edition, Cranbrook Institute of Science Bulletin, 1958, pp. 332.
- 17 Barman R P, Kar S & Mukherjee P, Marine and Estuarine Fishes, Fauna of Andhra Pradesh, State Fauna Series, 5 (2) (2004) 97-311.
- 18 Barman R P, Mishra S S, Kar S, Mukherjee P & Saren S C, Marine and Estuarine Fish, Fauna of Tamil Nadu, State Fauna Series, 17 (2) (2011) 293-418.
- 19 Rajan P T, A field guide to Marine food fishes of Andaman and Nicobar Islands, (Zoological Survey of India, Kolkata), 2003, pp. 1-260.
- 20 Bijukumar A & Raghavan R, A checklist of fishes of Kerala, India, J Threat Taxa, 7 (13) (2015) 8036-8080. http://dx.doi.org/10.11609/jott.2004.7.13.8036-8080
- 21 Barman R P, Mishra S S, Kar S & Saren S C, Marine and estuarine fish, Fauna of Karnataka, State Fauna Series, 21 (2013) 277-387.
- 22 Barman R P, Mishra S S, Kar S, Mukherjee P & Saren S C, Marine and estuarine fish, Fauna of Maharashtra, State Fauna Series, 20 (1) (2012) 369-480.
- 23 Barman R P, Mukherjee P & Kar S, Marine and Estuarine Fishes, Fauna of Gujarat, State Fauna Series, 8 (1) (2000) 311-411.
- 24 Mishra S S, Biswas S, Russell B C, Satpathy K K & Selvanayagam M, A new species of the genus *Scolopsis* Cuvier, 1830 (Perciformes: Nemipteridae) from southern India and Sri Lanka, *Zootaxa*, 3609 (4) (2013) 443-449. http://dx.doi.org/10.11646/zootaxa.3609.4.7
- 25 Russell B C & Ho H-C, A new species of *Nemipterus* (Nemipteridae) and first record of *N. nematophorus* from Taiwan, *Zootaxa*, 4231 (2) (2017) 281-288. https://doi.org/10.11646/zootaxa.4231.2.10