# Temperature dependence of soft mode frequency and loss tangent of ammonium iron alum

Arvind Kumar Rawat\* Aanchal Rawat & Trilok Chandra Upadhyay Physics Department, H N B Garhwal University, Srinagar 246 174, India

Received 5 January 2016; accepted 6 May 2017

The pseudo spin-lattice coupled mode model has been modified by adding third- and fourth-orders phonon anharmonic interactions terms, with the help of double-time temperature dependent Green's function method expressions. The values of ferroelectric mode frequency, dielectric constant and loss tangent have been derived. Model values of physical quantities in above expressions have been fitted. Temperature dependence of above quantities has been calculated numerically. Theoretical results have been compared with experimental results of others. A good agreement has been found.

Keywords: Pseudo spin-lattice coupled mode, Soft mode, Anharmonic interaction, Dielectric constant

### 1 Introduction

The ferroelectric substances have shown potential applications in production of small size capacitors of high capacitance, memory devices for computers, transducers, and infrared detectors. The alums are interesting materials. Some alums are ferroelectric. Ammonium iron alum, (NH<sub>4</sub>)Fe(SO<sub>4</sub>)<sub>2</sub>.12H<sub>2</sub>O is ferroelectric below 88 K. Below 88 K, it is cubic while above 88 K it is paraelectric. In AFeSD alum NH<sub>4</sub><sup>+</sup> group gives rise to order-disorder type of mechanism in proton subsystem associated with these groups. This is assumed to be responsible for the ferroelectric phase transitions in several alums. Due to order-disorder character of the ammonium group in AFeSD, the H-bonds associated with these groups undergo some kind of ordering. It then becomes possible to apply pseudo spin model similar to the case of KDP system, after suitable modification. The proton motion is associated with the "active" ammonium ion. In this crystal there are very little isotope effect on  $T_c$  and C, the pseudo spin motion should be highly damped with strong anharmonic phonon interactions. There has been a considerable interest in the experimental study of AFeSD alum. Robert and Sambles<sup>1</sup> have carried out spin relaxation phenomena in ammonium ferric alum using Mossbauer spectroscopy. Weber<sup>2</sup> has carried out experimental study of dielectric properties of AFeSD alum. Compbell and Debenedetti<sup>3</sup> have carried out Mossbaur effect hyperfine structure of dilute ferric

terms. By using double-time thermal Green's function method<sup>18</sup>, expressions for ferroelectric mode frequency,

alum. Derby<sup>4</sup> has carried out crystal growth of AFeSD

alums. Makoto and Kazuyuki<sup>5</sup> have carried out

luminescence from alums. Boujelbene and Mihiri<sup>6</sup> have

done Raman spectroscopic studies in AFeSD alum. Torgashev and Yuzyuk<sup>7</sup> have carried out Raman

spectroscopy of alums. Sachdeva et al.<sup>8</sup> have done experimental crystal growth studies on AFeSD alum.

spectroscopy studies of ferroelectric alums. Petrusevki<sup>10</sup>

has carried out vibrational spectra of AFeSD, alums.

Frost and Kloprogge<sup>11</sup> have carried out Raman

microscopy study of AFeSD alum and related alums. Gu

and Li<sup>12</sup> have carried out spectral properties of AFeSD

alum. Shaxin et al. 13 have studied application of AFeSD

alum in inorganic synthesis. Gu and Ho<sup>14</sup> have done

spectral properties studies on AFeSD alum. Bow et al. 15

have studied experimentally the adjuvant action of

AFeSD alums. Earlier theoretical studies on AFeSD

alum have been done by O' Reilly and Tsang<sup>16</sup>.

Thereafter Chaudhury et al. 17 have done theoretical

Venkatesh and Narayanan<sup>9</sup> have carried

study of AFeSD and MASD alums. Chaudhury *et al.*<sup>17</sup> have applied pseudo spin-lattice coupled-mode model. These authors have not considered third order phonon anharmonic interaction term. Moreover, they have decoupled the correlations at an early stage. As a result some important interactions were disappeared from their calculations. In the present work, we shall modify pseudo spin-lattice coupled mode model by adding the third- and fourth-order phonon anharmonic interactions

<sup>\*</sup>Corresponding author (E-mail: arvindsgfi@gmail.com)

dielectric constant and loss tangent will be obtained. Numerical calculations will be done to obtain thermal dependence of above quantities. Theoretical results will be compared with experimental results of others<sup>19</sup>.

## 2 Theory

For AFeSD alum, Chaudhury *et al.*<sup>17</sup> have applied pseudo spin-lattice coupled mode model. We shall add third-and fourth-order phonon anharmonic interactions terms in to it. The modified model is then expressed as:

$$H = -2\Omega \sum_{i} S_{i}^{x} - \frac{1}{2} \sum_{ij} J_{ij} S_{i}^{z} S_{j}^{z} + \frac{1}{4} \sum_{k} \omega_{k} (A_{k} A_{k}^{+} + B_{k} B_{k}^{+})$$

$$- \sum_{ik} V_{ik} S_{i}^{z} A_{k} + \sum_{k_{1}k_{2}k_{3}} V^{4} (k_{1}, k_{2}, k_{3}) A_{k_{1}} A_{k_{2}} A_{k_{3}}$$

$$+ \sum_{k_{1}k_{2}k_{3}k_{4}} V^{4} (k_{1}, k_{2}, k_{3}, k_{4}) A_{k_{1}} A_{k_{2}} A_{k_{3}} A_{k_{4}}.$$

$$... (1)$$

Following Zubarev<sup>18</sup>, we consider the Green's function:

$$G_{ij}(t-t') = \left\langle \left\langle S_{j}^{z}(t); S_{j}^{z}(t') \right\rangle \right\rangle$$

$$= -i\theta(t-t')\left\langle \left[ S_{i}^{z}(t); S_{j}^{z}(t') \right] \right\rangle$$
... (2)

where

 $\theta$  is unit step function,  $\theta = 1$  for t' > t and  $\theta = 0$  for t' < t,  $\Omega$  is proton tunneling frequency,  $S_i^z$  is spin operator,  $\omega_k$  is phonon frequency,  $A_k$  is position operator,  $B_k$  is momentum operator.

Differentiating Eq. (2) with respect to time t using model Hamiltonian, Eq. (1) and multiplying both sides by i we obtains:

$$\frac{dG(t-t')}{dt} = \delta(t-t') \langle \left[ S_i^z, S_j^z \right] \rangle + \langle \left\langle \left[ S_i^z, H \right] S_j^z(t') \rangle \rangle...(3)$$
...(3)

We again differentiate Eq. (4) with respect to time t and multiplying on both side by i and obtains:

$$i^{2} \frac{d^{2}G(t-t')}{dt^{2}} = \delta(t-t') \left\langle \left[ -2\Omega i S_{i}^{y}, S_{j}^{z} \right] \right\rangle + \left\langle \left\langle \left[ -2\Omega i S_{i}^{y}, H \right]; S_{j}^{z} \right\rangle \right\rangle \dots (4)$$

which gives:

$$[-2\Omega i S_{1i}^{y}, H] = 4\Omega^{2} S_{i}^{z} + 2\Omega i J \left( S_{i}^{x} S_{j}^{z} + S_{i}^{z} S_{i}^{x} \right) + 2\Omega K_{ij} S_{i}^{x} S_{j}^{x} + 2\Omega V_{ik} A_{k} S_{i}^{x} + 2\Omega V_{ik} A_{k}^{+} S_{j}^{x}.$$
... (5)

Fourier transforming Eq. (4) we obtains:

$$\omega^{2}G(\omega) = \frac{2\Omega \left\langle S_{1i}^{x} \right\rangle \delta_{ij}}{2\pi} + \left\langle \left\langle F_{1i}(t); S_{1j}^{z}(t') \right\rangle \right\rangle + 4\Omega^{2}G(\omega).$$
... (6)

Now if one considers Green's function:

$$\Gamma(t-t') = \left\langle \left\langle F_{1i}(t); S_{1j}^{z}(t') \right\rangle \right\rangle \qquad \dots (7)$$

and differentiates it with respect to time t' and preceding similar to that of above we obtains:

$$\omega^{2}\Gamma(\omega) = +4\Omega^{2}\Gamma(\omega) + \left\langle \left\langle F_{1i}(t); F_{1j}(t') \right\rangle \right\rangle. \qquad \dots (8)$$

Substitution of  $\Gamma(\omega)$  from Eq. (8) in to Eq. (6), and writing the resulting equation in the form of Dyson's equation:

$$G(\omega) = G^{0}(\omega) + G^{0}(\omega) \widetilde{P}(\omega)G^{0}(\omega) \qquad \dots (9)$$

We obtain Green's function Eq. (2) as:

$$G_{ij}(\omega) = \frac{\Omega \langle S_i^{x} \rangle \delta_{ij}}{\pi \left[ \omega^2 - \hat{\Omega}^2 - 2i\Omega\Gamma(\omega) \right]}, \qquad \dots (10)$$

where

$$\hat{\Omega}^2 = \widetilde{\Omega}^2 + \Delta(\omega), \qquad \dots (11)$$

$$\widetilde{\Omega}^2 = a^2 + b^2 - bc, \qquad \dots (12)$$

$$a = J\langle S_i^z \rangle, = \qquad \dots (13)$$

$$b=2\Omega$$
, ... (14)

$$c = J\langle S^x \rangle \qquad \dots (15)$$

and  $\Delta(\omega)$  and  $\Gamma(\omega)$  are obtained as:

$$\Delta(\omega) = \frac{a^{4}}{2\Omega(\omega^{2} - \tilde{\Omega}^{2})} + \frac{b^{2}c^{2}}{2\Omega(\omega^{2} - \tilde{\Omega}^{2})} + \frac{V_{ik}^{2}N_{K}a^{2}}{2\Omega(\omega^{2} - \tilde{\Omega}^{2})} + \frac{2V_{ik}^{2}\langle S_{1i}^{x}\rangle\omega_{k}\delta_{k-k}\cdot(\omega^{2} - \tilde{\omega}_{k}^{2})}{(\omega^{2} - \tilde{\omega}_{k}^{2}) + 4\omega_{k}^{2}\Gamma_{k}^{2}(\omega)},$$

$$\dots (16)$$

and

$$\Gamma(\omega) = \frac{\pi a^{4}}{4\Omega\tilde{\Omega}} \left[ \delta\left(\omega - \tilde{\Omega}\right) - \delta\left(\omega + \tilde{\Omega}\right) \right] + \frac{\pi V_{ik}^{2} N_{k} a^{2}}{4\Omega\tilde{\Omega}}$$

$$\left[ \delta\left(\omega - \tilde{\Omega}\right) - \delta\left(\omega + \tilde{\Omega}\right) \right] + \frac{2V_{ik}^{2} \langle S_{1i}^{x} \rangle \omega_{k} \delta_{k-k} \left(\omega^{2} - \tilde{\omega}_{k}^{2}\right)}{\left(\omega^{2} - \tilde{\omega}_{k}^{2}\right) + 4\omega_{k}^{2} \Gamma_{k}^{2}(\omega)}.$$

$$\dots (17)$$

We obtain susceptibility  $\chi$  from Green's function Eq. (2) as since:

$$\chi = -\lim_{x \to 0} 2\pi \chi N \mu^2 G_{ij}(\omega) \qquad \dots (18)$$

N is number of dipoles per unit volume and  $\mu$  is dipole moment associated with O-H.....O bond. We know that dielectric constant  $\epsilon$  is related to susceptibility  $\chi$  as:

$$\in = 1 + 4\pi\chi$$
... (19)

or simply  $\in = 4\pi\chi$  as  $\in >> 1$  for ferroelectrics from Eqs (10), (18) and (19) we obtain:

$$\epsilon = -\frac{8\pi N\mu^{2} \Omega \langle S_{i}^{X} \rangle \{(\omega^{2} - \hat{\Omega}^{2}) + 2\Omega i \Gamma(\omega)\}}{[(\omega^{2} - \hat{\Omega}^{2} - 2\Omega^{2} \Gamma^{2}(\omega))]}.$$
... (20)

The expression for tangent loss is obtained from Eq. (20):

$$\tan(\delta) = \frac{\epsilon''}{\epsilon'} = -\frac{2\Omega\Gamma(\omega)}{(\omega^2 - \hat{\Omega}^2)}.$$
 ... (21)

From Eqs (20) and (21) one observes that both dielectric constant and loss tangent depend on modified soft mode frequency. Hence these depend on tunneling frequency as well as on anharmonic interactions terms.

### 3 Numerical Calculation

By using model values<sup>17</sup> of various physical parameters (Table 1), temperature dependence of ferroelectric mode frequency,  $\hat{\Omega}$ , dielectric constant,  $\in$ , and loss tangent tan $\delta$ , using Eqs (11), (20) and (21) have been calculated as shown in Figs 1, 2 and 3.

## 4 Results and Discussion

In this paper, by modifying two sublattic pseudo spin coupled mode model for AFeSD ferroelectric crystal by, adding third and fourth order phonon anharmonic interaction terms theoretically expressions for shift, width, loss tangent, dielectric constant and soft mode frequency have been derived. With the help of model values given by Chaudhury *et al.*<sup>17</sup> and by using Eqs (16), (17), (11), (20) and (21) temperature dependence of width  $\Delta$ , shift  $\Gamma$ , ferroelectric mode frequency,  $\hat{\Omega}$ , dielectric constant,  $\in$  and loss tangent

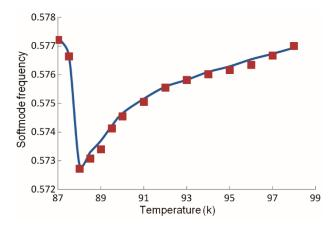


Fig. 1 — Temperature dependence of soft mode frequency  $\hat{\Omega}$  (cm<sup>-1</sup>) of AFeSD alum (— present results;  $\bullet$  experimentally correlated values of Pepinsky *et al.*<sup>19</sup> for dielectric data).

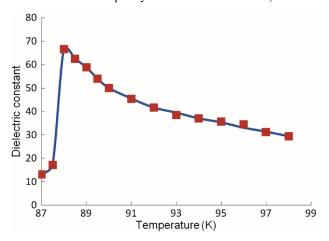


Fig. 2 — Temperature dependence of dielectric constant  $\epsilon$  of AFeSD alum (—present results;  $\bullet$  experimental results of Pepinsky *et al.*<sup>19</sup>).

Table 1 — Model values of physical quantities for ammonium iron alum crystal <sup>17</sup>								
$T_{ m C}$	Ω	J	K	$V_{ m ik}$	$\omega^{\frac{1}{2}}$	C	μ	$A_{ m k}$
(K)	(cm <sup>-1</sup> )	(cm <sup>-1</sup> )	(cm <sup>-1</sup> )	$(cm^{-3/2})$	(cm <sup>-1</sup> )	(K)	(esu)	(ergK <sup>-1</sup> )
88	0.25	183.49	125	6.49	5	425	1.405×10 <sup>-18</sup>	$0.05 \times 10^{-17}$

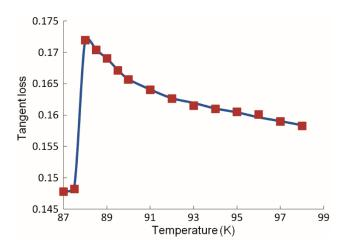


Fig. 3 — Temperature dependence of tangent loss  $(\tan \delta)$  of AFeSD alum (—present results;  $\bullet$  experiment results of Pepensky *et al.* <sup>19</sup>).

 $tan\delta$ , have been obtained. The results for soft mode frequency, dielectric constant and loss tangent have been shown in Figs 1, 2 and 3, respectively. Theoretical results have been compared with experimental results of Pepinsky et al. 19 for dielectric constant and tangent loss and correlated results for ferroelectric mode frequency for AFeSD crystal. Our theoretical results agree with experimental results of Pepinsky et al. 19. From Fig. 1 and Eq. (11), it is observed that ferroelectric mode frequency decreases as we approach from low temperature side towards Curie temperature. At Curie temperature ferroelectric frequency becomes infinitesimally small, and increases above it. Our are in agreement with experimental observations. From Fig. 2 and Eq. (20) it is shown that dielectric constant first increases as we increase temperature from low temperature side becoming anomalously large at transition temperature. Above  $T_c$ , the dielectric constant values decrease with the increase of temperature. Our findings agree with experimental results of Pepinsky et al. 19 and similar behavior for AFeSD alum was predicted by Fig. 3.

## **5 Conclusions**

From the above discussion it can be understood well that with the help of double time temperature dependent Green's function method along with pseudo spin-lattice coupled mode model and by adding thirdand fourth-orders phonon anharmonic interactions terms explains the dielectric properties and ferroelectric behaviour of AFeSD alum clearly. The phonon anharmonic interactions terms significantly affect the temperature dependence of soft mode frequency, dielectric constant and loss tangent in AFeSD alum. As earlier authors<sup>17</sup> used different approach and decoupled correlations at an early stage due to which some important interaction disappeared from their expressions. Shift and width are the result of present work. This ultimately gives modified soft mode frequency. Our results are better than the results of earlier authors<sup>17</sup>, quantitatively.

## Acknowledgement

The authors are thankful to Prof B S Semwal (Former, HOD) for their encouragement. They are thankful to Prof N S Negi (H P University, Shimla), Prof Vinay Gupta (Delhi University), Prof K K Verma (A U, Faizabad) and Prof S C Bhatt and Dr M Uniyal, Dr Subra Kala, and Mrs Meera Rawat for their encouragements.

#### References

- 1 Roberts J M & Sambles, J Phys Chem Solids, 45 (1984) 937.
- 2 Weber, Zeits fur Kristall, 269 (2010) 1149.
- 3 Compbell L & Debenedetti S, Phys Lett, 20 (1966) 102.
- 4 Derby J J, 14<sup>th</sup> Int summer school on crystal growth (ISSCG-14) Dalian, China, (2010) 1-7.
- 5 Mokoto M & Kazuyuki M, J Phys Soc Japan, 38 (1975) 1048.
- 6 Boujelben & Mihiri T, Int J Spectrosc, 2011 (2011) 12840.
- 7 Torgashev V I, Yuzyuk Y U I, Kirpichnikova L F & Shuvalov L A, Ferroelectric, 110 (1989) 13.
- 8 Sachdeva A, Singh R, Sing P K & Bhattacharya B, *Mater Technol*, 4 (2013) 467.
- 9 Venketesh G M & Narayanan P S, J Indian Inst Sci, 52 (1970) 2133.
- 10 Petrusevki, Macedonian J Chem Chem Eng, (2015) 73.
- 11 Frost R L & Kloprogge J T, J Mineral Geochem, 1 (2001) 27.
- 12 Gu, H & Li Y, Spectrochimia Acta Part A, 139 (2015) 342.
- 13 Shaxin Yu, Organic Synthesis, 17 (2005) 27.
- 14 Gu H & Hao X, Spectrochimia Acta Part A, 146 (2015) 273.
- 15 Bow L M, Gregorio D & Ulmer J B, Nat Med, 17 (2011) 415.
- 16 Reilly O D E & Tsang T, Phys Rev B, 157 (1967) 417.
- 17 Chaudhury K R, Nath D, Banerjee S & Chaudhuri B K, *Phys Rev B*, 26 (1982) 6276.
- 18 Zubarev D N, Sov Phys Usp, 3 (1960) 320.
- 19 Pepinsky R, Jona S & Shirane G, Phys Rev B, 102 (1956) 1181.